

#### WHAT IS THE FUND'S OBJECTIVE?

The fund aims to deliver a higher return than bank deposits and traditional money market funds.

#### WHAT DOES THE FUND INVEST IN?

The fund will typically only invest in South African money market instruments. These include a wide range of instruments issued by banks, corporations and other institutions. The fund will primarily invest in floatingrate instruments, and has a maximum duration of two years.

#### IMPORTANT PORTFOLIO CHARACTERISTICS AND RISKS



The fund is designed to protect capital, while providing a steady stream of income over time. This is achieved by holding floating rate notes that provide a higher yield than the prevailing money market rate. Floating rate notes will also protect the investment against interest rate volatility or unexpected interest rate changes.

Our fixed income investment team researches the full spectrum of money market instruments.

The fund's investments are subjected to a strict risk management process. All factors that could affect these investments are carefully monitored, including inflation as well as currency and interest rates.

While the risk of losing money over all investment periods is low, the fact that the fund can take somewhat more risk than a traditional money market fund is reflected in its fluctuating rather than constant daily price.

#### HOW LONG SHOULD INVESTORS REMAIN INVESTED?

The recommended term for this investment is one month and longer. Given its lack of exposure to growth assets, the fund is not suited for lengthy investment terms.

#### WHO SHOULD CONSIDER INVESTING IN THE FUND?

Risk averse investors who seek

- > protection against possible interest rate volatility;
- > an alternative to bank deposits or money market funds that may deliver better returns:
- > fast access to their money, and who don't want to commit their cash for a specific period;
- capital protection, but not long-term capital growth.

#### WHAT COSTS CAN I EXPECT TO PAY?

An annual fee of 0.45% (excl. VAT) is payable.

Fund expenses that are incurred in the fund include trading, custody and audit charges. All performance information is disclosed after deducting all fees and other portfolio costs.

More detail is available on www.coronation.com.

#### WHO ARE THE FUND MANAGERS?



MAHARAJ BSc (Hons), MBA

NDALENI

BBusSc



MAURO LONGANO BScEng (Hons), CA (SA)

# GENERAL FUND INFORMATION

Launch Date	3 April 2000
Fund Class	A
Benchmark	Alexander Forbes STeFl 3-month Index
ASISA Fund Category	South African – Interest Bearing – Short Term
Regulation 28	Does not comply
Income Distribution	Quarterly (March, June, September, December)
Investment Minimum	R5 000 or R500/m debit order
Bloomberg Code	CORINBR
ISIN Code	ZAE000023867
JSE Code	CIMF

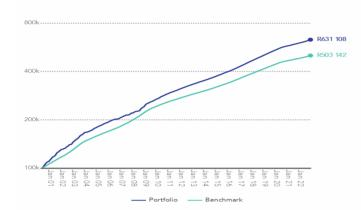
### CORONATION JIBAR PLUS FUND

#### CLASS A as at 31 October 2022

ASISA Fund Category	South African - Interest Bearing - Short
	Term
Launch date	03 April 2000
Fund size	R 2.10 billion
NAV	1106.92 cents
Benchmark	Alexander Forbes 3-month (SteFI) Index
Portfolio manager/s	Nishan Maharaj, Mauro Longano and
	Sinovuyo Ndaleni

#### PERFORMANCE AND RISK STATISTICS

GROWTH OF A R100,000 INVESTMENT (AFTER FEES)



#### PERFORMANCE FOR VARIOUS PERIODS (AFTER FEES)

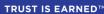
	Fund	Benchmark	Active Return
Since Launch (unannualised)	531.1%	403.1%	128.0%
Since Launch (annualised)	8.5%	7.4%	1.1%
Latest 20 years (annualised)	7.7%	7.0%	0.7%
Latest 15 years (annualised)	7.2%	6.4%	0.8%
Latest 10 years (annualised)	6.7%	5.8%	0.9%
Latest 5 years (annualised)	6.4%	5.4%	0.9%
Latest 3 years (annualised)	5.2%	4.4%	0.8%
Latest 1 year	5.2%	4.4%	0.8%
Year to date	4.4%	3.8%	0.7%
	Fund		
Yield (Net of Fees)	6.8%		

#### **RISK STATISTICS SINCE LAUNCH**

	Fund	Benchmark
Annualised Deviation	1.4%	0.7%
Sharpe Ratio	0.52	N/A
Maximum Gain	186.3%	N/A
Maximum Drawdown	(0.3)%	N/A
Positive Months	98.5%	N/A
	Fund	Date Range
Highest annual return	18.6%	May 2000 - Apr 2001
Lowest annual return	4.2%	Aug 2020 - Jul 2021

Email: clientservice@coronation.com

## CORONATION



	1 Year	3 Year
Total Expense Ratio	0.52%	0.52%
Fund management fee	0.45%	0.45%
Fund expenses	0.01%	0.01%
VAT	0.07%	0.07%
Transaction costs (inc. VAT)	0.00%	0.00%
Total Investment Charge	0.52%	0.52%

#### PORTFOLIO DETAIL

#### ASSET ALLOCATION BY ISSUER TYPE

	% of Fund
Banks and Insurers: NCDs and Deposits	71.5%
Banks: Senior Debt	16.4%
REITS	3.7%
Insurers	0.9%
Other corporates	4.3%
Treasury Bill	2.2%
Government	0.0%
State Owned Enterprises	1.0%
Total	100.0%

#### TOP 5 ISSUER EXPOSURE

	% of Fund
Nedbank Ltd	24.6%
Standard Bank of South Africa Ltd	23.8%
ABSA Bank Ltd	22.2%
FirstRand Limited	11.0%
MTN Group Ltd	3.4%

#### MATURITY PROFILE DETAIL

As at 31 Oct 2022	
0 to 3 Months	31.3%
3 to 6 Months	8.8%
6 to 9 Months	4.8%
9 to 12 Months	8.2%
1 to 3 Years	36.8%
3 to 7 Years	10.2%
7 to 12 Years	0.0%
Over 12 Years	0.0%
Average Duration in days	37

#### **INCOME DISTRIBUTIONS**

Payment	Amount	Interest
03 Oct 2022	15.80	15.80
01 Jul 2022	13.49	13.49
01 Apr 2022	12.54	12.54
03 Jan 2022	12.23	12.23
	03 Oct 2022 01 Jul 2022 01 Apr 2022	03 Oct 2022 15.80   01 Jul 2022 13.49   01 Apr 2022 12.54

Minimum Disclosure Document

#### MONTHLY PERFORMANCE RETURNS (AFTER FEES)

	Jan	Feb	Mar	Apr	May	Jun	Jul	Aug	Sep	Oct	Nov	Dec	YTD
Fund 2022	0.36%	0.35%	0.38%	0.39%	0.42%	0.44%	0.42%	0.53%	0.48%	0.58%			4.42%
Fund 2021	0.31%	0.27%	0.45%	0.34%	0.36%	0.36%	0.34%	0.39%	0.37%	0.35%	0.37%	0.35%	4.33%
Fund 2020	0.67%	0.53%	0.63%	0.61%	0.48%	0.48%	0.44%	0.37%	0.33%	0.36%	0.31%	0.31%	5.66%

Website:

Issue date: 2022/11/09

Client Service: 0800 22 11 77

Please refer to page 4 of the Comprehensive Fact Sheet for important additional infomation, including change in cost disclosures.

www.coronation.com

Page 2/4

Quarterly Portfolio Manager Commentary



#### Please note that the commentary is for the retail class of the Fund.

#### Performance

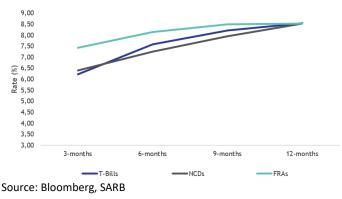
The Fund generated a return (net of management fees) of 1.42% for the third quarter of 2022 (Q3-22), and 4.93% over a rolling 12-month period. This is ahead of the 3-month Short-Term Fixed Interest (SteFI) benchmark return of 4.18%.

#### **Fund positioning**

The South African Reserve Bank (SARB) increased the repo rate by 150 basis points (bps) to 6.25% over Q3-22. This was largely in response to tighter financial conditions globally and persistent domestic inflation pressures. We believe that domestic inflation has now peaked, although the risks to the inflation outlook remain balanced, with moderating fuel prices being offset by elevated food inflation. We believe the SARB will continue to hike by 75bps in November, with another 50bps in Q1-23 to bring the repo rate to a peak of 7.5%.

During Q3-22, the 3-month Johannesburg Interbank Average Rate (Jibar) tracked the repo rate higher, increasing by 1.46% to 6.47%. The market remains hawkish on the outlook for policy rates, with the forward interest rate curve now pricing in an additional 206bps of hikes over the remainder of the year. This has contributed to the yield on fixed-rate Negotiable Certificates of Deposit (NCDs) increasing by 83bps on average. The Treasury Bill (T-Bill) curve is starting to become attractive in the six-and nine-months tenors as obligations in these maturity periods are trading at a discount to NCDs. We will be looking to increase our T-Bill and 1-year NCD positions when the opportunity arises.

#### TREASURY BILLS VS FIXED-RATE NCDs VS FRAs



We saw several corporates and banks issue bonds in the primary credit markets, albeit for refinancing purposes. Corporate issuers continue to receive support, with oversubscribed auction bids and spreads clearing at the lower end or through price guidance. The banks returned to the debt capital markets with subordinated capital instruments. Despite still being reluctant to chase credit in the primary markets, we have seen opportunities in secondary traded paper.

#### Outlook

We continue to remain cautious and invest only in instruments that are attractively priced relative to their underlying risk profiles. Capital preservation and liquidity remain the key focus for this Fund.

#### Portfolio managers

Nishan Maharaj, Mauro Longano and Sinovuyo Ndaleni as at 30 September 2022 Important Information



#### IMPORTANT INFORMATION THAT SHOULD BE CONSIDERED BEFORE INVESTING IN THE CORONATION JIBAR PLUS FUND

Unit trusts should be considered medium- to long-term investments. The value of units may go down as well as up, and therefore Coronation does not make any guarantees with respect to the protection of capital or returns. Past performance is not necessarily an indication of future performance. The yield shown is an estimate (gross of fees) in part based on market assumptions and forecasts. The yield is calculated by taking the interest and income receivable of all the instruments in the fund divided by the net asset value, expressed as a nominal annual rate. It is provided to give an approximate indication of the achievable yield for an investment made at the reporting date. Actual experience may differ, based on changes in market values, interest rates and changes in costs actually experienced during the investment period. The asset allocation by issuer type and top 5 issuer exposures are not reflected on a look-through basis. Coronation Management Company (RF) (Pty) Ltd is a Collective Investment Schemes Control Act. Portfolio managed by Coronation Asset Management (Pty) (FSP 548) Ltd, an authorised financial services provider. The Management Company reserves the right to close the fund to new investors if we deem it necessary to limit further inflows in order for it to be managed in accordance with its mandate. Unit trusts are allowed to engage in scrip lending and borrowing. Standard Chartered has been appointed as trustees for the fund (www.sc.com/za; 011-2176600). Coronation is a full member of the Association for Savings & Investment SA (ASISA).

#### HOW ARE UNITS PRICED AND AT WHICH PRICE WILL MY TRANSACTION BE EXECUTED?

Unit trusts are traded at ruling prices set on every trading day. Fund valuations take place at approximately 15h00 each business day, except at month end when the valuation is performed at approximately 17h00 (JSE market close) and forward pricing is used. Instructions must reach the Management Company before 14h00 (12h00 for the Money Market Fund) to ensure same day value. The payment of withdrawals may be delayed in extraordinary circumstances, when the manager with the consent of the fund trustees deem this to be in the interest of all fund investors. These circumstances may include periods when significant underlying markets suspend trading which will prevent accurate valuation of the instruments held in the fund. When the suspension of trading relates to only certain assets held by the fund, these assets may be side-pocketed. This process allows normal liquidity on the assets that can be valued, but will delay liquidity on the affected portion of the fund. If the fund is faced with excessive withdrawals, the affected withdrawals may be ring-fenced, which is the separation and delayed sale of the assets reflecting the interest of the liquidity seeking investors. It ensures that the sale of a large number of units will not force Coronation to sell the underlying investments in a manner that may have a negative impact on remaining investors of the fund.

#### HOW WAS THE PERFORMANCE INFORMATION INCLUDED IN THIS FACT SHEET CALCULATED?

Performance is calculated by Coronation as at the last day of the month for a lump sum investment using Class A NAV prices with income distributions reinvested. All underlying price and distribution data is sourced from Morningstar. Performance figures are quoted after the deduction of all costs (including manager fees and trading costs) incurred within the fund. Note that individual investor performance may differ as a result of the actual investment date, the date of reinvestment of distributions and dividend withholding tax, where applicable. Annualised performance figures represent the geometric average return earned by the fund over the given time period. Unannualised performance represents the total return earned by the fund over the given time period, expressed as a percentage.

#### WHAT IS THE TOTAL EXPENSE RATIO (TER) AND TRANSACTION COSTS (TC)?

TER is calculated as a percentage of the average net asset value of the portfolio incurred as charges, levies and fees in the management of the portfolio over the period referenced. The TER charged by any underlying fund held as part of a fund's portfolio is included in the fund expenses portion of the TER, but trading and implementation costs incurred in managing the underlying fund are excluded. A higher TER does not necessarily imply a poor return, nor does a low TER imply a good return. The current TER may not necessarily be an accurate indication of future TER's. The 1 year TER is for the 12 months to end of the previous financial year (updated annually). The 3 year TER is for a rolling 36-month period to the last available quarter end (December, March, June and September).

Transaction costs are a necessary cost in managing a fund and impacts the fund's return. They should not be considered in isolation as returns may be impacted by many other factors over time including market returns, the type of fund, the investment decisions of the investment manager and the TER.

The Total Investment Charge is the sum of the Total Expense Ratio (TER) and transaction costs.

#### ADVICE AND PLATFORM COSTS

Coronation does not provide financial advice. If you appoint an adviser, advice fees are contracted directly between you and the adviser. For more information please contact the relevant platform (Linked Investment Service Provider or Life Assurance Provider).

#### WHERE CAN I FIND ADDITIONAL INFORMATION?

Additional information such as daily fund prices, brochures, application forms and a schedule of fund fees and charges is available on our website, www.coronation.com

#### IMPORTANT INFORMATION REGARDING TERMS OF USE

This document is for information purposes only and does not constitute or form part of any offer to issue or sell, or any solicitation of any offer to subscribe for or purchase any particular investment. Opinions expressed in this document may be changed without notice at any time after publication. We therefore disclaim any liability for any loss, liability, damage (whether direct or consequential) or expense of any nature whatsoever which may be suffered as a result of or which may be attributable, directly or indirectly, to the use of or reliance upon the information.