CORONATION MONEY MARKET FUND

CORONATION 🔯

LASS A as at 31 May 2022 TRUST IS EARNED™

ASISA Fund Category South African - Interest Bearing - Money

Market

 Launch date
 01 October 1999

 Fund size
 R 4.51 billion

 NAV
 100.00 cents


Benchmark/Performance

Fee Hurdle

Portfolio manager/s Nishan Maharaj, Mauro Longano and

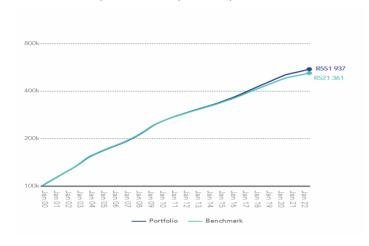
Sinovuyo Ndaleni

Alexander Forbes 3-month (SteFI) Index



PERFORMANCE AND RISK STATISTICS

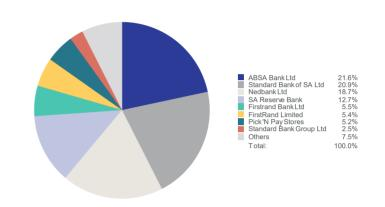
GROWTH OF A R100,000 INVESTMENT (AFTER FEES)



PORTFOLIO DETAIL

CREDIT EXPOSURE

As at 31 Mar 2022



PERFORMANCE FOR VARIOUS PERIODS (AFTER FEES)

	Fund	Benchmark	Active Return
Since Launch (unannualised)	451.9%	421.4%	30.6%
Since Launch (annualised)	7.8%	7.6%	0.3%
Latest 20 years (annualised)	7.5%	7.2%	0.3%
Latest 15 years (annualised)	7.0%	6.5%	0.5%
Latest 10 years (annualised)	6.3%	5.8%	0.5%
Latest 5 years (annualised)	6.3%	5.6%	0.7%
Latest 3 years (annualised)	5.3%	4.7%	0.6%
Latest 1 year	4.3%	3.7%	0.6%
Year to date	1.9%	1.6%	0.2%

MATURITY PROFILE DETAIL

	31 May 2022
Average Duration in days	43

RISK STATISTICS SINCE LAUNCH

	Fund	Benchmark
Annualised Deviation	0.6%	0.7%
Sharpe Ratio	(0.13)	N/A
Maximum Gain	451.9%	N/A
Maximum Drawdown	N/A	N/A
Positive Months	100.0%	N/A

The price of each unit is aimed at a constant price of 100 cents per unit. The total return to the investor is primarily made up of interest received but, may also include any gain or loss made on any particular instrument. In most cases this will merely have the effect of increasing or decreasing the daily yield, but in an extreme case it can have the effect of reducing the capital value of the Fund.

	Fund Date Range			
Highest annual return	12.9%	Aug 2002 - Jul 2003		
Lowest annual return	3.9%	Sep 2020 - Aug 2021		

INCOME DISTRIBUTIONS

Declaration	Payment	Yield
31 May 2022	01 Jun 2022	4.96
30 Apr 2022	03 May 2022	4.52
31 Mar 2022	01 Apr 2022	4.41
28 Feb 2022	01 Mar 2022	4.27

MONTHLY PERFORMANCE RETURNS (AFTER FEES)

	Jan	Feb	Mar	Apr	May	Jun	Jul	Aug	Sep	Oct	Nov	Dec	YTD
Fund 2022	0.36%	0.33%	0.37%	0.37%	0.41%								1.86%
Fund 2021	0.31%	0.28%	0.30%	0.33%	0.33%	0.33%	0.34%	0.35%	0.35%	0.33%	0.33%	0.35%	4.01%
Fund 2020	0.62%	0.57%	0.61%	0.53%	0.50%	0.42%	0.41%	0.37%	0.33%	0.33%	0.31%	0.32%	5.44%
Fund 2019	0.63%	0.59%	0.65%	0.63%	0.66%	0.63%	0.64%	0.63%	0.60%	0.62%	0.59%	0.62%	7.75%
Fund 2018	0.64%	0.58%	0.64%	0.61%	0.63%	0.61%	0.62%	0.63%	0.61%	0.62%	0.61%	0.63%	7.68%

Issue date: 2022/06/09 Please refer to page 4 of the Comprehensive Fact Sheet for important additional infomation, including change in cost disclosures.

Client Service: 0800 22 11 77 Email: clientservice@coronation.com Website: www.coronation.com Minimum Disclosure Document Page 2/4